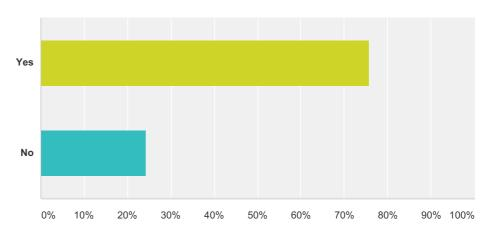
## Q1 Do you think that the Winter Festival brought more people into the town centre?

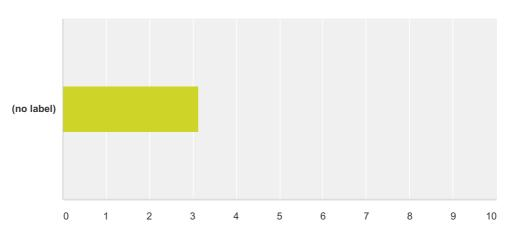
Answered: 33 Skipped: 0



Answer Choices	Responses	
Yes	75.76%	25
No	24.24%	8
Total		33

### Q2 Do you think the Winter Festival boosted trade?

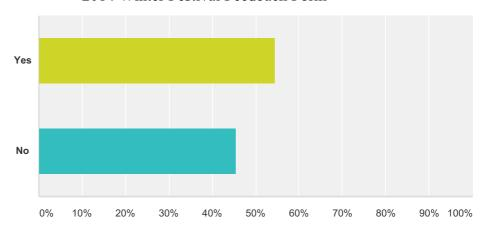
Answered: 33 Skipped: 0



	Yes, we saw a good increase in trade	Yes, we saw a modest boost in trade	Hard to determine if it had an effect or not	No, it did not help boost trade	No, it took trade away	N/A	Total	Weighted Average
(no	0.00%	15.15%	42.42%	27.27%	0.00%	15.15%		
label)	0	5	14	9	0	5	33	3.14

# Q3 Did you operate extended opening hours during the 2014 Winter Festival?

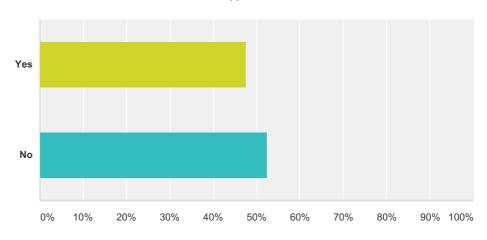
Answered: 33 Skipped: 0



Answer Choices	Responses	
Yes	54.55%	18
No	45.45%	15
Total		33

# Q4 If you operated extended opening hours, did you find it worthwhile?

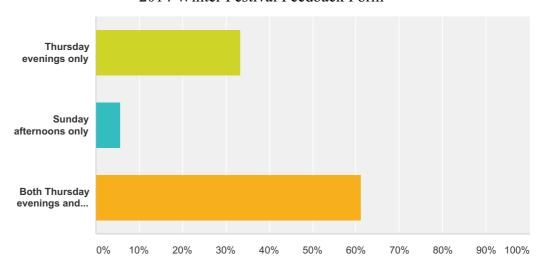
Answered: 21 Skipped: 12



Answer Choices	Responses	
Yes	47.62%	10
No	52.38%	11
Total		21

Q5 If Yes, did you open

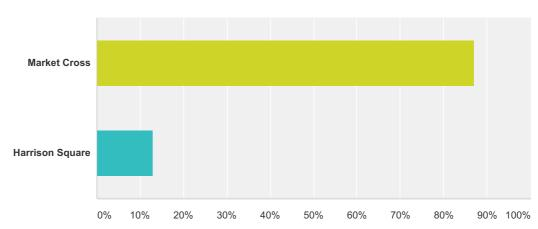
Answered: 18 Skipped: 15



Answer Choices	Responses	
Thursday evenings only	33.33%	6
Sunday afternoons only	5.56%	1
Both Thursday evenings and Sunday afternoons	61.11%	11
Total		18

## Q6 In the future, where would you like the large Christmas tree to be situated?

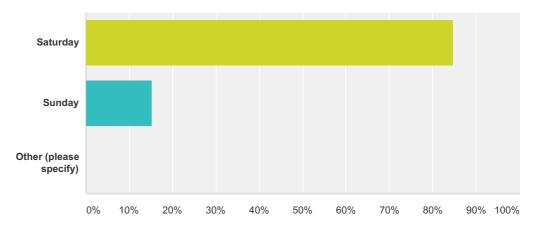
Answered: 31 Skipped: 2



Answer Choices	Responses	
Market Cross	<b>87.10%</b> 27	7
Harrison Square	12.90%	4
Total	31	1

# Q7 Which day do you think the parade and switching on of the Christmas lights should be held on?

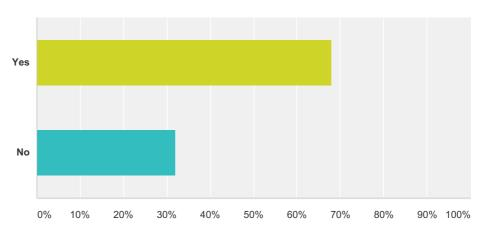
Answered: 33 Skipped: 0



Answer Choices	Responses	
Saturday	84.85%	28
Sunday	15.15%	5
Other (please specify)	0.00%	0
Total		33

# Q8 If Living Lerwick provided you with a small Christmas tree for outside your premises, did you think it was worthwhile?

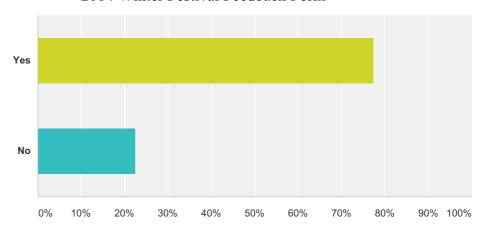
Answered: 25 Skipped: 8



Answer Choices	Responses
Yes	<b>68.00%</b> 17
No	<b>32.00%</b> 8
Total	25

# Q9 Do you think that music and entertainment should be provided for the 2015 Winter Festival?

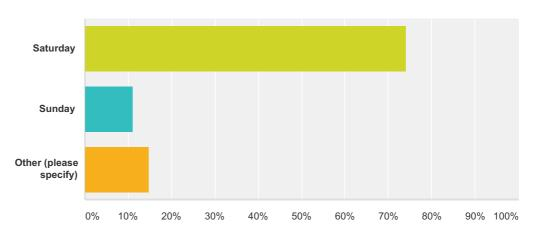
Answered: 31 Skipped: 2



Answer Choices	Responses	
Yes	77.42%	24
No	22.58%	7
Total		31

# Q10 If yes, would you prefer music to be performed on either

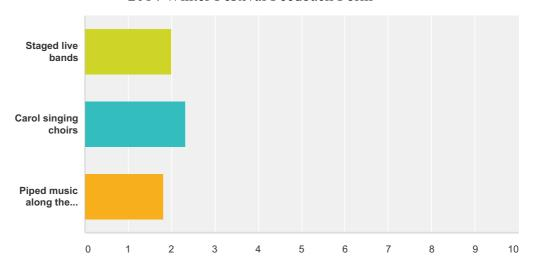
Answered: 27 Skipped: 6



Answer Choices	Responses	
Saturday	74.07%	20
Sunday	11.11%	3
Other (please specify)	14.81%	4
Total		27

# Q11 If yes, please rate your preference for entertainment?

Answered: 28 Skipped: 5



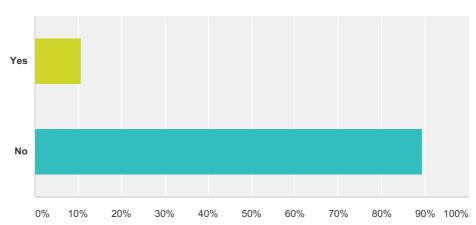
	1	2	3	Total	Score
Staged live bands	25.93%	48.15%	25.93%		
	7	13	7	27	2.00
Carol singing choirs	50.00%	30.77%	19.23%		
	13	8	5	26	2.31
Dined associations the length of Commencial Chapt	20.770/	40.220/	E0 000/		
Piped music along the length of Commercial Street	30.77%	19.23%	50.00%		
	8	5	13	26	1.81

## Q12 Where would you like the entertainment to be provided?

Answered: 27 Skipped: 6

# Q13 Do you feel the "Spot the Trow" competition drove custom to your shop?

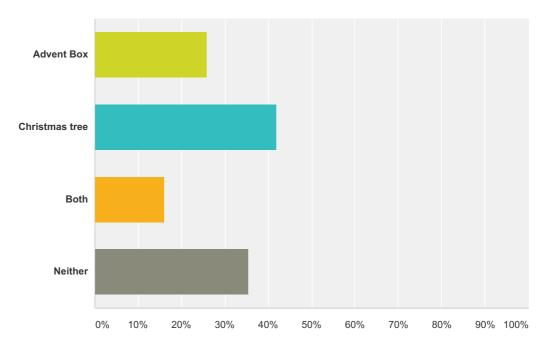
Answered: 28 Skipped: 5



Answer Choices	Responses	
Yes	10.71%	3
No	89.29%	25
Total		28

## Q14 Which of the following would you like us to provide for you in 2015?

Answered: 31 Skipped: 2



Answer Choices	Responses	
Advent Box	25.81%	8
Christmas tree	41.94%	13
Both	16.13%	5
Neither	35.48%	11
Total Respondents: 31		

### Q15 What do you think worked well about the 2014 Winter Festival?

Answered: 23 Skipped: 10

### Q16 What do you think didn't work so well about the 2014 Winter Festival?

Answered: 24 Skipped: 9

### Q17 How do you think we can improve the Winter Festival?

Answered: 25 Skipped: 8

#### Q18 Address

Answered: 28 Skipped: 5

swer Choices	Responses	
Name	100.00%	28
Company	96.43%	27
Address	0.00%	0
Address 2	0.00%	C
City / Town	0.00%	(
State / Province	0.00%	(
ZIP / Postal Code	0.00%	(
Country	0.00%	(
Email	89.29%	2
Phone	89.29%	2